

15/11/2022

BENEFICIARIES ENROLLED IN

HELIOS

41488

SINCE THE BEGINNING OF PROJECT IMPLEMENTATION

FACTSHEET

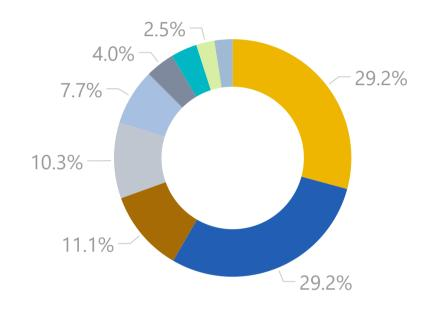


HELLENIC REPUBLIC Ministry of Migration & Asylum

NEW ENROLLMENTS PER QUARTER

2019 Qtr 3 3642 2019 Qtr 4 2283 2020 Qtr 1 1895 2020 Qtr 2 3959 2020 Qtr 3 7257 2020 Qtr 4 5668 2021 Qtr 1 4895 2021 Qtr 2 2308 2021 Qtr 3 1293 2021 Qtr 4 952 2022 Qtr 1 850 2022 Qtr 2 895 2022 Qtr 3 4121 2022 Qtr 4 1470

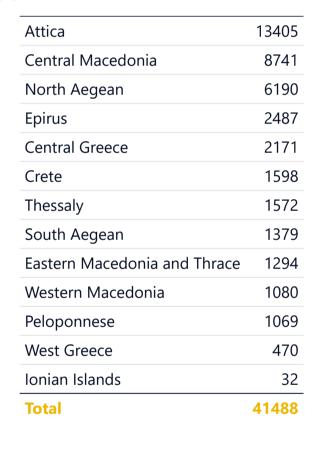


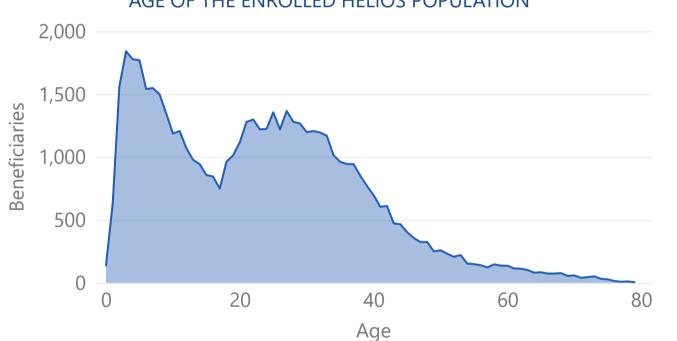




Iran, Islamic Republic of

ENROLLMENT PER GENDER





AGE OF THE ENROLLED HELIOS POPULATION

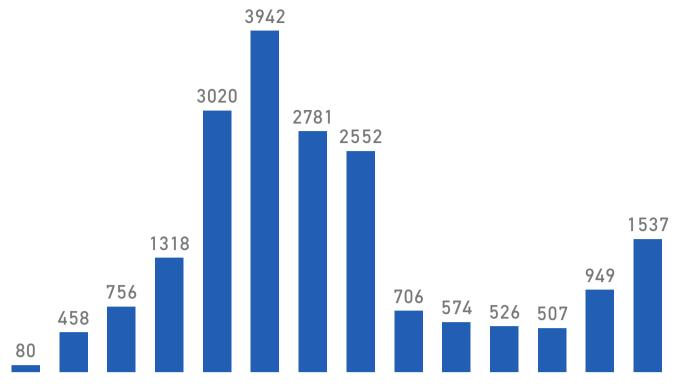
	TOTAL #	CURRENT #
Households benefitting from HELIOS Rental Subsidies	8103	1401
Individuals benefitting from HELIOS Rental Subsidies	19,706	2826
Helios Unique Houses	6098	1074

Adult Population Benefitted from **RENTAL SUBSIDIES PER GENDER** Accommodation Workshops 12446 ● Female ● Male

	Athens	(5) Thessal	oniki (3)		Heraklic	on Chan Livadia	ia Sitia	Tripoli
САТНО	CRS LIC RELIEF SERVICES	DANISH REFUGEE COUNCIL	GREEK COUNCIL FREFUGEES	П Кеспараду Стировании	MAJOR Development Agency Thessaloniki sa.			Selibarity This is our common ground

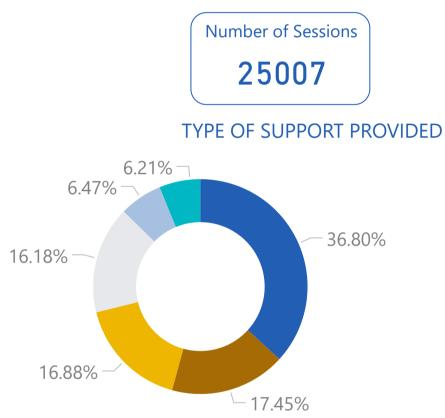


BENEFICIARIES WITH NEW LEASE AGREEMENTS PER QUARTER



Qtr 3 Qtr 4 Qtr 1 Qtr 2 Qtr 3 Qtr 4 Qtr 1 Qtr 2 Qtr 3 Qtr 4 Qtr 1 Qtr 2 Qtr 3 Qtr 4

INTEGRATION MONITORING



- Administrative
- Medical
- General daily challenges
- Other
- School enrollments
- Community interaction

DISTRIBUTION OF BENEFICIARIES WITH LEASE AGREEMENTS PER REGION

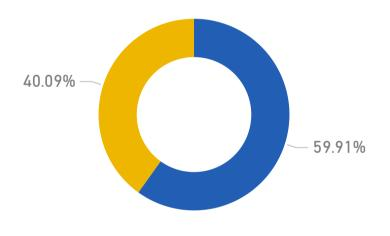
Attica	49.08%
Central Macedonia	21.22%
Crete	7.81%
Epirus	5.55%
North Aegean	3.25%
West Greece	2.92%
Thessaly	2.44%
Central Greece	2.29%
South Aegean	1.76%
Peloponnese	1.25%
Western Macedonia	1.24%
Eastern Macedonia and Thrace	1.18%
Ionian Islands	0.03%

INTEGRATION COURSES

Enrollments 8565

Current Students 950

EDUCATION MODALITY



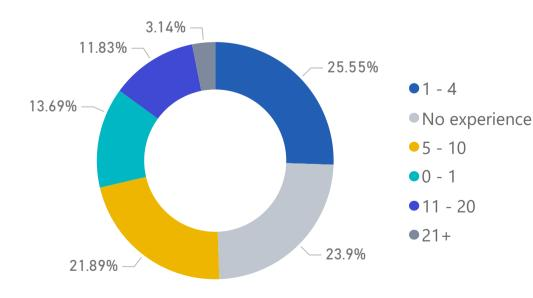
● E-LEARNING ● IN PERSON

EMPLOYABILITY SUPPORT



SKILLS PROFILING RESULT - EDUCATION

YEARS OF PROFESSIONAL EXPERIENCE



Job Counselling Sessions 9487

LEVEL

Education Level (ISCED 2011)	# ▼
Upper secondary education	1362
Primary education	1282
Lower secondary education	1209
Bachelor	1139
Early childhood education	781
Post-secondary non tertiary education	139
Master's	116
Short circle tertiary education	99
Doctoral	16
Doctoral not completed	3
Total Profiled	6146



JOB COUNSELLING PER GENDER

